Ginnie Mae Investor Outreach Office of Capital Markets MBS/HMBS Disclosure Updates



Date: March 25, 2015 Time: 1:00 EST





# Agenda

- Disclosure Major Releases Implemented 2014
- Ginnie Mae Data Facts
- Enhancements to MBS
- Enhancements to HMBS
- Enhanced Platinum Pool Disclosure (A separate file for Platinum Pools)
- New Web Pages for REMIC File download
- Single Search Page
- Preliminary vs Final Factor Files
- Looking Ahead
- Industry Feedback
- Questions





## **Disclosure Major Releases**

Initiative	Description	Bulletin Date
Initial MBS Issuer Cutoff Date File	Data file of Issuer Reporting Cutoff Dates	1/7/2014
Additional MBS Disclosure Data Search Function	Loan Level Monthly New Issuances search was included on the MBS search page	2/7/2014
MBS Loan-Level Release Schedule Notice	Beginning in July 2014, MBS Loan-Level Disclosure Data files started to be released earlier	2/21/2014
HMBS Enhanced Monthly Pool Disclosure Layout	Ginnie Mae made available the HMBS Enhanced Monthly Pool Disclosure file	2/28/2014





### **Disclosure Major Releases (cont.)**

Initiative	Description	Bulletin Date
Release of HMBS Loan Level Monthly Disclosure Data (Release 2)	Beginning July 17, 2014, Ginnie Mae released monthly loan-level Disclosure data for existing, active Single-Family HMBS.	3/27/2014
MBS Pool Terminations Disclosure File	A one-time disclosure of all MBS pool terminations from 1979 through May 31, 2014	6/24/2014
Addition of CSV Loan Level download files on the MBS and HMBS Search Pages	Loan Level file results for download in CSV format were made available	6/30/2014





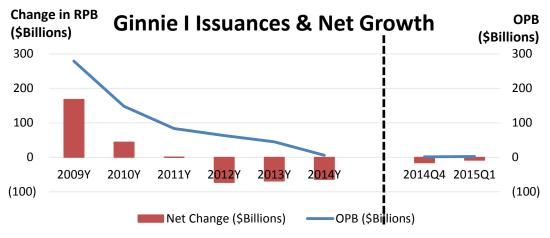
# **Disclosure Major Releases (cont.)**

Initiative	Description	Bulletin Date
MBS Liquidated and Terminated Loans Disclosure File	A one-time disclosure of all MBS liquidated loans from October 2009 through May 2014, and terminated loans from 1979 through May 2014	7/7/2014
Release of MBS Platinum Collateral and Platinum Enhanced Pools Disclosure Files	Ginnie Mae began disclosing MBS Platinum Collateral and Enhanced Pools information beginning July 15, 2014	7/18/2014
New Entries on Consolidated Disclosure History	Expanded the Consolidated Data History page	10/16/2014



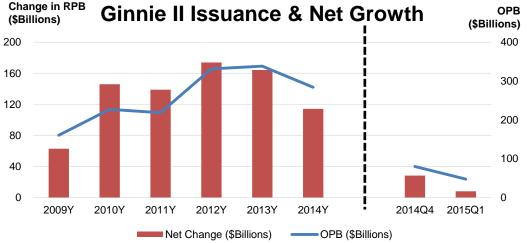
### Single Family Issuance and Net Portfolio Change

 Ginnie I issuance has continued to decline in recent months.



Note: 2015 Q1 figures include only January and February

 Ginnie II issuance declined in 2014 after over five years of consecutive growth.

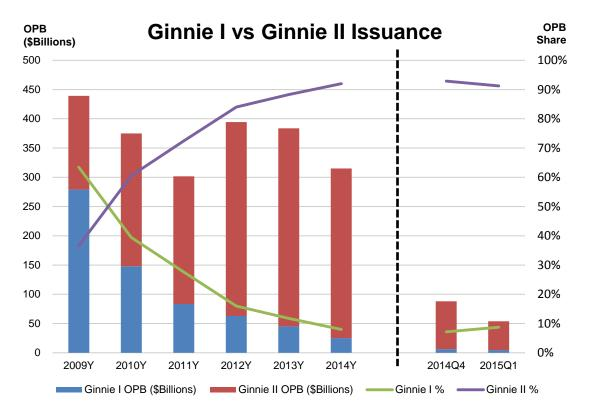


Note: 2015 Q1 figures include only January and February



# Single Family Ginnie I & Ginnie II Production over Time

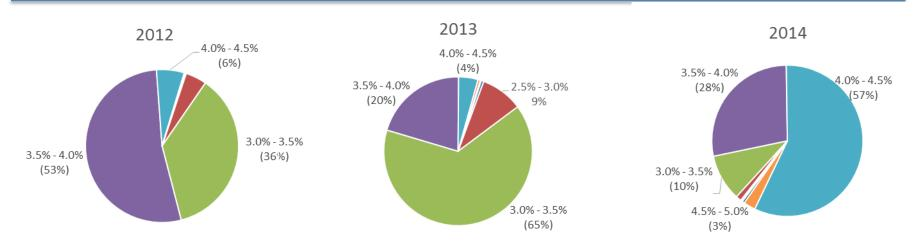
- Shift in Ginnie I and Ginnie II's respective issuance volumes
- Ginnie I's represented the majority of issuance in 2009
- By 2014, Ginnie II production reached over 95% of total issuance volume



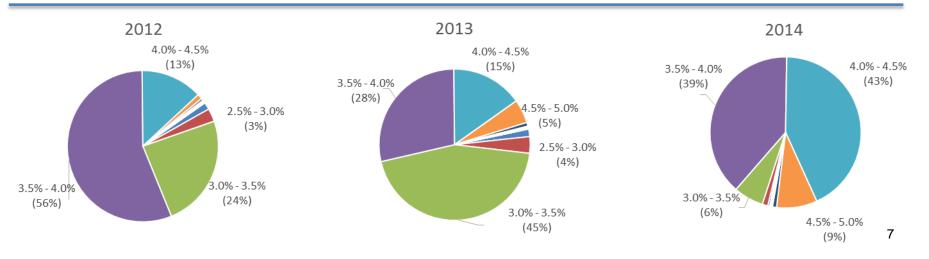
Note: 2015 Q1 figures include only January and February



### SF Ginnie I Issuances - Breakout by Security Coupon



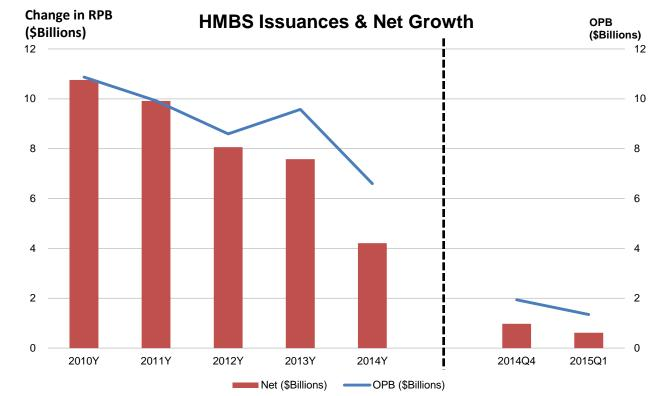
### SF Ginnie II Issuances – Breakout by Security Coupon







### **HMBS Issuances and Portfolio Change**



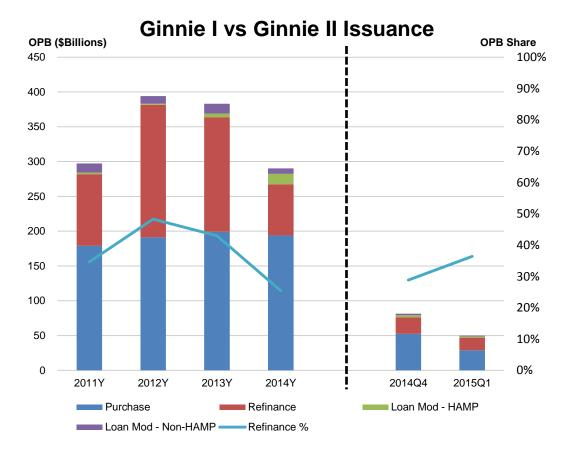
 HECM portfolio continues to grow but more slowly than in previous years





# Single Family Originations by Loan Purpose

 Refinances have been decreasing over the last 2 years, but have climbed above 30% of total issuances in the most recent quarter.

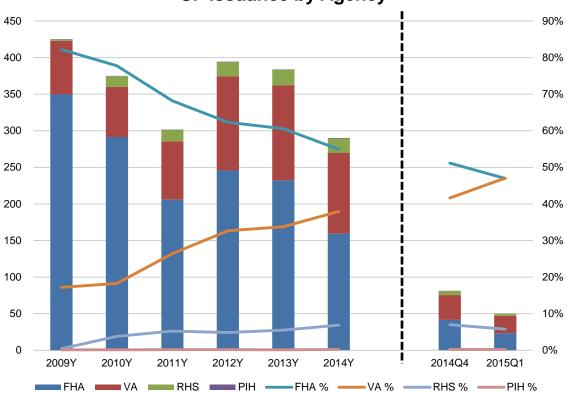






# Single Family Originations by Agency

- Ginnie Mae is seeing an increase in VA and RD loans
- FHA's production is decreasing
- In the most recent quarter, VA originations outpaced FHA originations.

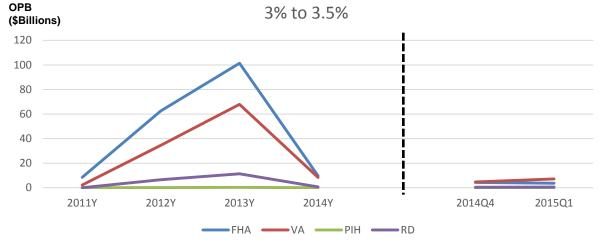


SF Issuance by Agency



### **Issuances by Agency and Security Coupon Rate**

 Despite a sharp peak in 2013, issuances at 3% to 3.5% have decreased to 2011 levels.



OPB (\$Billions)

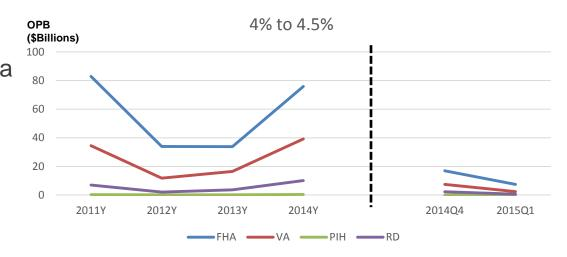
3.5% to 4%

- 160 140 120 100 80 60 40 20 0 2012Y 2011Y 2013Y 2014Y 2014Q4 2015Q1
- Issuances at 3.5% to 4% have decreased as well, but at a less volatile pace.

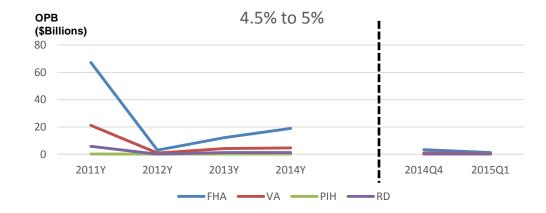


### **Issuances by Agency and Security Coupon Rate**

 All agencies, and FHA to a large extent, have increased 4% to 4.5% coupon issuances.



 After a sharp decline in 2012, issuances of securities with a coupon from 4.5% to 5% have stayed relatively low.

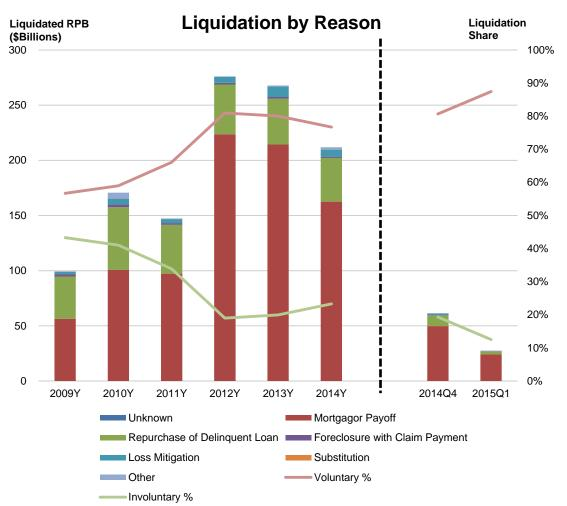






### Liquidations by Reason Code

- Mortgage payoffs, as a percent of total liquidation volume, is up from 2009
- From 2010 through the second quarter of 2014, the share of involuntary liquidations (repurchase of DQ loan, foreclosure, loss mitigation) has declined



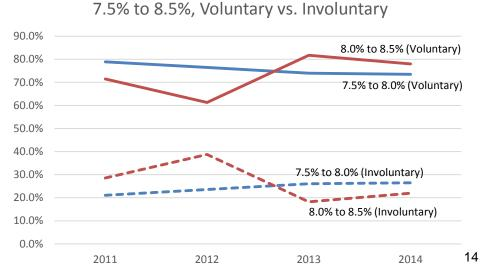




## Liquidations by Security Coupon Rate

- The voluntary portion of liquidations for 2.5% - 3.0% securities has stayed flat the past two years, while the voluntary portion of liquidations for 3.0% - 3.5% securities declined from 2012 to 2014.
- For 7.5% 8.0% coupons, the voluntary portion of liquidations has remained relatively stable from 2011 to 2014, while for 8.0% 8.5% coupons it has been more volatile, increasing substantially from 2012 to 2013 before declining again in 2014.

100.0% 2.5% to 3.0% (Voluntary) 90.0% 80.0% 3.0% to 3.5% (Voluntary) 70.0% 60.0% 50.0% 40.0% 30.0% 3.0 to 3.5% (Involuntary 20.0% 10.0% 2.5% to 3.0% (Involuntary) 0.0% 2011 2012 2013 2014



2.5% to 3.5%, Voluntary vs. Involuntary

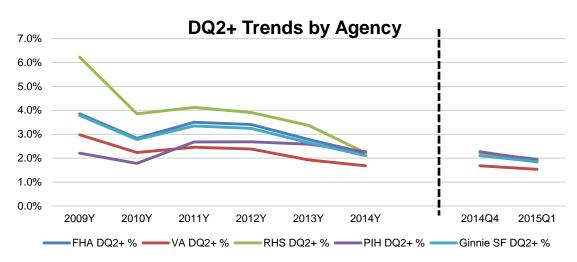


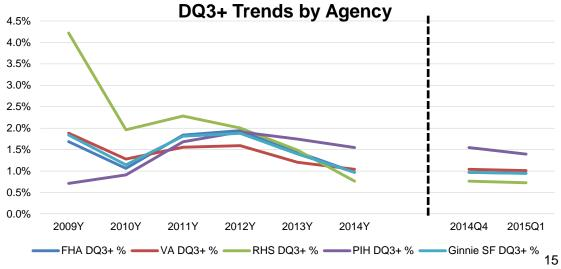


# **Delinquency Trends by Agency**

- Overall, delinquency rates have steadily decreased since 2011
- The overall SF portfolio DQ2+ ratio decreased from 3.78% in Dec 2009 to 1.85% in Feb 2015.
- The overall SF portfolio DQ3+ ratio decreased from 1.84% in Dec 2009, to 0.94% in Feb 2015.

DQ2+ loans are flagged as more than 60 days delinquent. DQ3+ loans are flagged as more than 90 days delinquent.



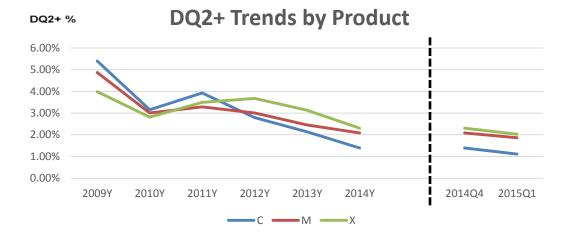


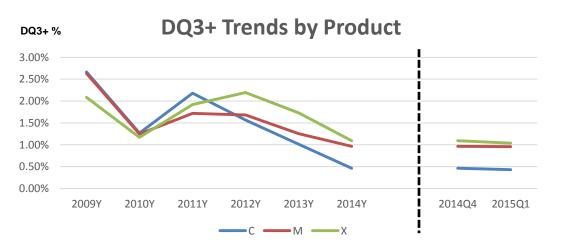




# **Delinquency Trends by Security Type**

 Both Ginnie I and Ginnie II delinquency rates continue to improve.





DQ2+ loans are flagged as more than 60 days delinquent. DQ3+ loans are flagged as more than 90 days delinquent.





# **Disclosure Major Releases - 2015**

### MBS

File	New Issuance	Monthly	Fields
Consolidated Disclosure File	April 2015	May 2015	Renamed Pool Interest Rate (Security Interest Rate) to "Security Interest Rate." OLS fields and WAOLS field expanded two characters. Look-Back Period New sets of Upfront MIP and Annual MIP Rates Transfer Activity
MBS Loan-Level	April 2015	May 2015	Loan Origination Date Seller Issuer ID





# Disclosure Major Releases - 2015

### HMBS

File	New Issuance	Monthly	Fields
HMBS Enhanced Monthly Pool Disclosure		May 2015	Pay Op LUMP SUM related fields: Payment Option Weighted Averages and Quartiles Pool Detail Eligible Non-borrowing Spouse Renamed Periodic Interest Rate Change Cap to Annual Interest Rate Change Cap
HMBS Loan Level Disclosure		May 2015	Eligible Non-borrowing Spouse Mandatory Property Charges Set Aside Remaining Property Charges Set Aside Amount Annual Interest Rate Change Cap Maximum Interest Rate field Added a new value "6" (single disbursement lump sum) to the list of possible Payment Options Renamed the field "Lifetime Cap/Maximum Interest Rate" to "Lifetime Interest Rate Change Cap Renamed the "Periodic Interest Rate Change Cap" field to "Annual Interest Rate Change Cap"





# Enhanced Platinum Pool Disclosure (A separate file for Platinum Pools )

- Current State: Platinum Pool Disclosure Information--2 Files:
  - Monthly Portfolio Consolidated Data Disclosure (CDD) File (Limited information, on the "D" Record. Platinum Pools included with all other Pools)
  - Enhanced Platinum Pool Disclosure (Expanded information, multiple Record Types, including the data items for Platinums in the CDD; standalone file)
- Future State: Platinum Pool Disclosure Information—1 File
  - Enhanced Platinum Pool Disclosure (Standalone file for Platinum Only; Platinum Pools would no longer be in CDD)





# New Web Pages for REMIC File download

Adding the following files to Ginnie Mae's disclosure webpage:

- Final Data Statements
- Current Factors
- SRF History
- FRR History

This will allow third party users to program their systems to pull the files





### **Single Search Page**

investors and other stakeholders do business with Ginnie Mae.

Ξ.

### Doing Business with Ginnie Mae

**Issuer Resources** 

Investor Resources

Multiclass Program Participation

Multiclass Securities Guide

MPMs

Multiclass Securities E-Access

Multiclass Securities Fee Schedule

Multiple Issuer Pool Numbers

Ginnie Mae MBS Disclosure Data Bulletins

Dunctino

Updates

Daily/Weekly Issuances Data

Monthly Consolidated Data

Consolidated Data History

Disclosure Data Dictionaries

### Ginnie Mae Disclosure Data Search

Ginnie Mae provides direct access to a wide range of disclosure information on MBS and HMBS pools all from one place. The Ginnie Mae Disclosure Data Search Service allows users to search for a specific security by CUSIP number, pool number, or multi-issuer pool number. The search returns the monthly disclosure data for the security.

#### If you have any questions or issues, please send an e-mail to InvestorInquiries@HUD.gov.

Enter CUSIP or Pool Number

- CUSIP Number
- Pool Number (Single-Issuer or Multi-Issuer Pool Number include leading zeros if less than 6 characters)

Submit Reset



### **Search Results Page for MBS Pools**

#### Doing Business with Ginnie Mae

### Ginnie Mae Disclosure Data Search Results

Е,

Security Monthly Details Information as of 01/31/2015

Download Detailed Pool Information in Text Format

Security Information		
Security Type	MBS	
Status	Active	
Issuer Number	3842	
Issuer Name	Banco Popular De Puerto Rico	
Pool Number	445555	
Pool Type	SF	
CUSIP	36207X5Q1	
Pool UPB	\$43,560.59	
Pool Issue Date	12/01/1997	
Maturity Date	12/15/2027	
Pool Interest Rate	11	
Current Number of Loans	1	
Original Security Balance	\$1,006,009.00	
Security Margin	1.5	
Interest Adjustment Date	10/11/2014	
Payment Adjustment Date	11/20/2014	

#### **Options for MBS File Download**

O Loan-Level Monthly Existing File Download

- O Loan-Level New Issuance File Download
- O Loan-Level Monthly New Issuance File Download

#### Submit

#### **Options for Additional Pool Information**

O Weighted Average and Other Loan Information

O Geographic Distribution and Quartile Information

O Various Disclosure Information

O Mortgage Insurance Premium and Other Information

O Supplemental Disclosure Information

Issuer Resources

Investor Resources

Multiclass Program Participation

Multiclass Securities Guide

MPMs

Multiclass Securities E-Access

Multiclass Securities Fee Schedule

Multiple Issuer Pool Numbers

Ginnie Mae MBS Disclosure Data

Bulletins

Updates

Monthly Consolidated Data

Consolidated Data History

Disclosure Data Dictionaries

Disclosure Data History

Disclosure Data Search

Disclosure Data Calendar

Disclosure Data Release Schedule

Disclosure Data Download

Multifamily Database

Single-Family Loan-Level Terms of Use



### **Search Results Page for HMBS Pools**

### Doing Business with Ginnie Mae

Ginnie Mae Disclosure Data Search Results

Ξ.

Security Monthly Details Information as of 01/31/2015

Download Detailed Pool Information in Text Format

HMBS
TIVID3
Active
4041
Wells Fargo
725559
RA
34219X8Q5
NA
06/10/2010
NA
4.7
NA
\$10,145,628.00
1.5
11/16/2013
12/10/2013

#### **Options for HMBS File Download**

O Loan-Level Monthly Existing File Download O Loan-Level New Issuance File Download

Submit

#### **Options for Additional Pool Information**

O Weighted Average Information O Supplemental Information

#### Submit

Issuer Resources

Investor Resources

Multiclass Program Participation

Multiclass Securities Guide

MPMs

Multiclass Securities E-Access

Multiclass Securities Fee Schedule

Multiple Issuer Pool Numbers

Ginnie Mae MBS Disclosure Data

Bulletins

Updates

Monthly Consolidated Data

Consolidated Data History

Disclosure Data Dictionaries

Disclosure Data History

#### **Disclosure Data Search**

Disclosure Data Calendar Disclosure Data Release Schedule Disclosure Data Download Multifamily Database





## Search Results Page for HMBS Pools – Weighted Average Information

Cinnia Maa Dieclosura Data Search Results

### Doing Business with Ginnie Mae

Multiclass Program Participation

Multiclass Securities Guide

Issuer Resources

MPMs

HMBS Weig	phted Average Information as	of 01/31/2015
Pool Number: 725559 Pool Indicator: H	Pool Type: RA	Issuer Number: 404 CUSIP: 34219X8Q5
	Weighted Average Informatio	on
Current Security Interest Rate	(WAC)	4.7
Number of Participations in Po		11
WAC of the Participations		4.8
Weighted Average Expected M	ortgage Interest Rate	4.78
Weighted Average Servicing Fe	e Set Aside	5,041.44
Weighted Average Original Fun	ding Age	16
Weighted Average Property Va	luation Amount	425,034.77
Weighted Average Original Terr	m of Payments	148
Weighted Average Property Ch	arges Set Aside	0
Weighted Average Property Re	pair Set Aside	9,819.52
Weighted Average Original Ava	ilable Line of Credit	269,356.01
Weighted Average Original Dra	w Amount	213,067.63
Weighted Average Mortgage M	argin	2.6
Weighted Average Lifetime Flo	or Rate	2.6
Weighted Average Remaining /	Available Line of Credit	0
Weighted Average Monthly Scl	neduled Payment	853.48
Weighted Average Remaining	Ferm of Payments	134
Weighted Average Credit Line S	Set Aside	18,512.08
Weighted Average Lifetime Inte	rest Rate Cap	10

Multiclass Securities E-Access Multiclass Securities Fee Schedule Multiple Issuer Pool Numbers Ginnie Mae MBS Disclosure Data Bulletins Updates Monthly Consolidated Data

Consolidated Data History

Disclosure Data Dictionaries

Disclosure Data History

Disclosure Data Search



### Search Results Page for HMBS Pools – Supplemental Information

### Doing Business with Ginnie Mae

Issuer Resources Investor Resources Multiclass Program Participation Multiclass Securities Guide MPMs Multiclass Securities E-Access Multiclass Securities Fee Schedule Multiple Issuer Pool Numbers Ginnie Mae MBS Disclosure Data **Bulletins** Updates Monthly Consolidated Data Consolidated Data History **Disclosure Data Dictionaries** Disclosure Data History Disclosure Data Search Disclosure Data Calendar Disclosure Data Release Schedule

Disclosure Data Download

Multifamily Database

HMB	S Supplemental Information as o	of 01/31/2015
Pool Number: 725559 Pool Indicator: H	Pool Type: RA	Issuer Number: 4041 CUSIP: 34219X8Q5
	Loan Purpose	
Туре	UPB	% of UPB
Traditional	\$8,000,000.00	80%
Refinance	\$1,000,000.00	10%
Purchase	\$800,000.00	8%
Not Available	\$200,000.00	2%
	HECM Saver	
Туре	UPB	% of UPB
Standard	\$9,900,000.00	99%
Saver	\$100,000.00	1%
	Payment Option	
Туре	UPB	% of UPB
Tenure	\$100,000.00	1%
Term	\$200,000.00	2%
Line of Credit	\$9,000,000.00	90%
Modified Term	\$500,000.00	5%
Modified Ternure	\$200,000.00	2%
Not Available	\$0.00	0%

3
\$123,861.60
43%
\$11,998.43
\$5,054,134.47
\$9,225.26



### **Search Results Page for Terminated Pools**

### Doing Business with Ginnie Mae

Issuer Resources	Download Detailed F
	Secu
Investor Resources	Security Type
Multiclass Program Participation	Status
Multiclass Securities Guide	Issuer Number
mandass occurries ourde	Issuer Name
MPMs	Pool Number
	Pool Type
Multiclass Securities E-Access	CUSIP
	Pool UPB
Multiclass Securities Fee Schedule	Pool Issue Date
	Maturity Date
Multiple Issuer Pool Numbers	Pool Interest Rate
Olaria March MDO Disalasura Data	Current Number of Loans
Ginnie Mae MBS Disclosure Data	Original Aggregate Amount
Bulletins	Security Margin
	Interest Adjustment Date
Updates	Payment Adjustment Date
Monthly Consolidated Data	Termination Date
Consolidated Data History	
Disclosure Data Dictionaries	
Disclosure Data History	

Disclosure Data Search

Ginnie Mae Disclosure Data Search Results

.0

Security Monthly Details Information as of 01/31/2015

Download Detailed Pool Information in Text Format

Security	y Information
Security Type	MBS
Status	Terminated
Issuer Number	2936
Issuer Name	NA
Pool Number	608255
Pool Type	SF
CUSIP	45390X4Q2
Pool UPB	NA
Pool Issue Date	11/01/2000
Maturity Date	11/15/2030
Pool Interest Rate	NA
Current Number of Loans	NA
Original Aggregate Amount	\$1,008,250.00
Security Margin	NA
Interest Adjustment Date	NA
Payment Adjustment Date	NA
Termination Date	10/01/2013



### **Search Results Page for Platinum Pools**

### Doing Business with Ginnie Mae

Multiclass Program Participation

Multiclass Securities Guide

Multiclass Securities E-Access

Multiple Issuer Pool Numbers

Monthly Consolidated Data

Consolidated Data History

**Disclosure Data Dictionaries** 

Multiclass Securities Fee Schedule

Ginnie Mae MBS Disclosure Data

Issuer Resources

Investor Resources

MPMs

Bulletins

Updates

### Ginnie Mae Disclosure Data Search Results

Security Monthly Details Information as of 01/31/2015

Download Detailed Pool Information in Text Format

Security Information		
Security Type	Platinum	
Status	Active	
Issuer Number	5400	
Issuer Name	NA	
Pool Number	765085	
Pool Type	SP	
CUSIP	34550AXU9	
Pool UPB	NA	
Pool Issue Date	02/01/2005	
Maturity Date	02/15/2035	
Pool Interest Rate	10	
Current Number of Loans	NA	
Original Security Balance	\$1,018,940.00	
Security Margin	NA	
Interest Adjustment Date	NA	
Payment Adjustment Date	NA	

#### **Options for Additional Pool Information**

O Additional Platinum Information

Submit

**Disclosure Data Search** 

Disclosure Data History

......





### Search Results Page for Platinum Pools – Additional Information

### Doing Business with Ginnie Mae

### Ginnie Mae Disclosure Data Search Results

12

	Additional Platinum	Information as of 01/31/2015	
Pool Number: 765085			Issuer Number: 5400
Pool Indicator: X	Pool Type: SP		CUSIP: 34550AXU9
	Weighted A	verage Information	
WAC	9	WARM	85
WALA	263	WAOLT	359
Pool UPB	\$20,634,372.99	WA Original CLTV	999
WA Original Loan Size	\$64,488.61	WA Original LTV	95
Credit Score WA	675	LTV Not Available UPB	\$308,264.76
Debt Income WA	9999	LTV Not Available % of UPB	1.49%

Loan Purpose		
Туре	UPB	% of UPB
Purchase	\$7,543,787.85	37.00%
Refinance	\$9,898,373.57	49.00%
HAMP Modified	\$78.05	0.00%
Non-HAMP Modified	\$1,367,361.04	7.00%
Loan Purpose Not Available	\$1,438,519.84	7.00%

Living Units		
# of Units	UPB	% of UPB
1 Unit	\$16,296,380.81	80.00%
2 - 4 Units	\$745,848.72	4.00%
Living Units Not Available	\$3,205,890.82	16.00%

Other Information		
Data Item	UPB	% of UPB
Credit Score Not Available	\$15,923,488.26	77.17%
Debt Income Not Available	\$82,813,363.98	100.00%
Down Payment Assistance	\$2,792,918.49	8.00%
Without Payment Assistance	\$289,893,228.81	87.00%

**Issuer Resources** 

Investor Resources

Multiclass Program Participation

Multiclass Securities Guide

MPMs

Multiclass Securities E-Access

Multiclass Securities Fee Schedule

Multiple Issuer Pool Numbers

Ginnie Mae MBS Disclosure Data Bulletins

Updates

Monthly Consolidated Data

Consolidated Data History

**Disclosure Data Dictionaries** 

Disclosure Data History





## Search Results Page for Platinum Pools – Additional Information (continued)

#### **Disclosure Data Search**

Disclosure Data Calendar

Disclosure Data Release Schedule

Disclosure Data Download

Multifamily Database

Single-Family Loan-Level Terms of Use

Tax & Factor Data

Unclaimed Funds Search

Investor Calendar

Prospectuses

Agency		
Agency	UPB	% of UPB
FHA	\$8,500,000.00	85.00%
VA	\$1,000,000.00	10.00%
RD	\$500,000.00	5.00%
VA RD PiH	\$0.00	0.00%

Removals		
Туре	UPB	% of UPB
Paid Off	\$4,532,391.41	1.00%
Repurchased Delinguent	\$1,337,535.50	1.00%
Foreclosed with Claim Payment	\$0.00	0.00%
Repurchased Loss Mitigation	\$0.00	0.00%
Repurchased Substitution	\$2,394,839.00	1.00%
Other Removal Repurchased	\$0.00	0.00%

Delinquency		
Days Delinquent	UPB	% of UPB
30 Days	\$1,920,000.00	3.00%
60 Days	\$606,065.00	1.00%
90+ Days	\$620,045.00	1.00%





# **Preliminary vs Final Factor Files**

- (A) Issuer calculates RPB
- (B) Issuer must report its RPB figures directly to the CPTA no later than the second business day of each month.
- (C) CPTA edits the data. If there are edit failures, the CPTA notifies Issuer
- (D) The Issuer must correct the errors and complete the transmission through GinnieNET no later than the fourth business day of the month
- (E) Preliminary File is released at 9:30pm, 4<sup>th</sup> business day
- (F) If an Issuer discovers, prior to 7:00 p.m. (Eastern time) on the fourth business day of the month, an error in previously reported RPB data for that month, the Issuer must immediately report an RPB correction
- (G) If the Issuer is unable to correct an error on the fourth business day of the month, it may not make the correction
- (H) Final File is released at 8:00pm, 6<sup>th</sup> business day





# **Looking Ahead**

- Restructure the Consolidated "F" Record MIP Buckets
- Additional formats (CSV, JSON, SQL Lite)





# Questions

# InvestorInquiries@hud.gov